



IN APPLIED SCIENCE & ENGINEERING TECHNOLOGY

Volume: 7 Issue: IV Month of publication: April 2019

DOI: https://doi.org/10.22214/ijraset.2019.4606

www.ijraset.com

Call: 🕥 08813907089 🔰 E-mail ID: ijraset@gmail.com



## **Smart Car Parking System Using FX1U PLC**

Mrs. G. Rajitha<sup>1</sup>, Mr. Venkata Krishnan Raju<sup>2</sup>, M. Mounika<sup>3</sup>, V. Vaishnavi<sup>4</sup>, G.Sree Deep<sup>5</sup>

<sup>1</sup>Assistant Professor EEE Department ACE Engineering College, India

<sup>2, 3, 4, 5</sup>Student, EEE Department, ACE Engineering College, Ghatkesar, India.

Abstract: Smart car parking using PLC, obtain information about space for parking. Now a day vehicle parking is an important issue and day by day its importance is increasing. Even now some places using manual car parking system we are facing problems like wastage of fuel for finding free space around the parking ground, when we need to park our car which requires good amount of lightning is required otherwise it leads to damaging of vehicles while moving out or moving in the parking slot. Security is also another issue. In order to solve these problems, we use smart car parking system by using FX3U PLC software. Keywords: FX3U PLC software, smart car IR sensors, buzzers, DC motors.

#### I. INTRODUCTION

A car parking system is a mechanical device that multiplies parking capacity inside a parking lot. Parking systems are generally powered by electric motors or hydraulic pumps that move vehicles into a storage position.

Car parking systems may be traditional or automated. Automatic multi-storey automated car park systems are less expensive per parking slot, since they tend to require less building volume and less ground

area than a conventional facility with the same capacity. In the long term, automated car parking systems are likely to be more cost effective than traditional parking garages. Both automated car parking systems and automated parking garage systems reduce exhaust gas — cars do not drive around in search of parking spaces.

#### II. WORKING

When car is came to the parking basement at ground level our lift sensor is cut due to sense the car and give command to plc.it has already some program for this mechanism and controller given command after some time to motors relay and lift motor works at that time PLC operator given command to empty space location and due to this signal our lift slide to this area and slowly down motor operate and due to zigzag pattern our car is placed at those area of parking. When driver come to the PLC operator give command to PLC and lift take car from parking and put at exit gate. Dimension of one slot car parking basement is length\*width\*height is respectively 5000mm\*2000mm. Wheelbase distance for zigzag pattern is 2500mm.



Fig (i). Layout of car parking system



Volume 7 Issue IV, Apr 2019- Available at www.ijraset.com

#### A. Input Addressing Chart

S. No.	Input Address	Description
1	X0	Car entry sensor 1
2	X1	Car entry sensor 2
3	X2	First car entry sensor
4	X3	Second car entry sensor
5	X4	Third car entry sensor
6	X5	Fourth car entry sensor
7	X6	Call push button for car
8	X7	Car exit sensor push button

Table (i). Input pin chat description

#### B. Output Addressing Pin Chart

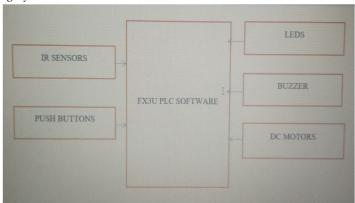
C No	Output	Description	
S. No.	Output	Description	
	Address		
1	Y0	led1 to indicate occupancy	
		of 1st car	
2	Y1	led2 to indicate occupancy	
		of 2nd car	
3	Y2	Led3 to indicate	
		occupancy of 1st car	
4	Y3	Led4 to indicate	
		occupancy of 2nd car	
		1 5	
5	Y4	Buzzer	
_			
6	Y5	Wheel Motor	
7	Y6	Red LED to indicate No	
		vacancy	
8	Y7	Green LED to indicate	
		vacancy	
		vacuatey	
9	Y10	reverse motor relay3	
	-	Teverse motor relays	
10	Y11	reverse motor relay4	
11	Y12	forward motor relay1	
12	Y13	forward motor relay2	
Table (ii) Output ain short description			
Table (ii). Output pin chart description			

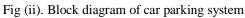


### International Journal for Research in Applied Science & Engineering Technology (IJRASET) ISSN: 2321-9653; IC Value: 45.98; SJ Impact Factor: 6.887

Volume 7 Issue IV, Apr 2019- Available at www.ijraset.com

C. Block Diagram of Smart Car Parking System





#### D. Sample Programming

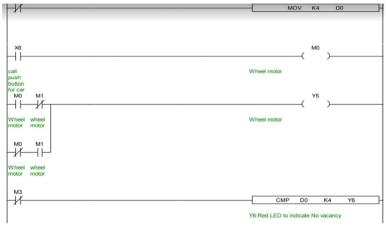


Fig (iii). Sample programming code



- A. Reducing traffic jam.
- *B.* Time saving.
- C. Safety in the parking.
- D. Fuel saving.
- E. Operating cost saving.

#### IV. CONCLUSION

Hence, we can conclude that by using multilevel car parking we park more cars with less area required and save time and money from solving problem of traffic and parking also save fuel. The system design is very precise and very easy in handling. This system is advantageous for commercial as well as residential purpose. All component of this system is easily available in market

#### REFERENCES

- M.O. Reza, M.F. Ismail, A.A. Rokoni, M.A.R. Sarkar "Smart Parking System with Image Processing Facility" I.J. Intelligent Systems and Applications, 2012, 3, 41-47.
- [2] Trupti Y. Nirwan, Akash S. Waghmare, Gaurav R. Rahate, Kartik Bhujade, Asaraf Ali Saiyyad, Adarsh Shahu, Prof. A.D. Anjikar "INTRODUCTION TO VERTICAL MULTISTAGE CAR PARKING SYSTEM" IRJET Volume: 03 Issue: 04 | Apr-2016.
- [3] Swanand S. Vaze, Rohan S. Mithari, Sanjay T. Sanamdikar" PLC Based Automatic Multistoried Car Parking System" Swanand S. Vaze et al. Int. Journal of Engineering Research and Applications ISSN: 2248-9622, Vol. 4, Issue 12(Part 6), December 2014, pp.67-71.
- [4] INFRASTRUCTURE DEVELOPMENT DEPARTMENT by "DEVELOPMENT OF MULTI LEVEL CAR PARKING FACILITIES" KSIIDC-IL&FS Project Development Company (KIPDC) at KARNATAKA.
- [5] Fakulti Kejuruteraan Elektrik" AUTOMATED PARKING SYSTEM" University Teknikal Malaysia Melaka.



International Journal for Research in Applied Science & Engineering Technology (IJRASET)

ISSN: 2321-9653; IC Value: 45.98; SJ Impact Factor: 6.887 Volume 7 Issue IV, Apr 2019- Available at www.ijraset.com

#### BIBLOGRAPHY



1) Mrs. G. Rajitha, Assistant Professor EEE Department ACE Engineering College, India. She was born in the year 1987, having +2 years of experience as AST. Professor in ACE Engineering College and having 3 years of Industrial experience as a PLC programmer & Trainer, received "MONDIALOGO ENGINEERING BRONZE INTERNATIONAL AWARD 2008/09\* from an initiative by DAIMLER & UNESCO selected among 932 Project ideas submitted during the award ceremony held in Stuttgart, GERMANY on 9 November 2009. She did her B. TECH EEE and M. TECH Power electronics from JNTUH affiliated college. Her areas of interest are Control systems, Power electronics and PLC & SCADA systems.



2) Mr. Venkata Krishnan Raju, Student, EEE Department, ACE Engineering College, Ghatkesar, India.



3) M.Mounika, Student, EEE Department, ACE Engineering College, Ghatkesar, India



4) V.Vaishnavi, Student, EEE Department, ACE Engineering College, Ghatkesar, India.



5) G.Sree Deep, Student, EEE Department, ACE Engineering College.











45.98



IMPACT FACTOR: 7.129







# INTERNATIONAL JOURNAL FOR RESEARCH

IN APPLIED SCIENCE & ENGINEERING TECHNOLOGY

Call : 08813907089 🕓 (24\*7 Support on Whatsapp)