



IN APPLIED SCIENCE & ENGINEERING TECHNOLOGY

Volume: 8 Issue: IV Month of publication: April 2020

DOI: http://doi.org/10.22214/ijraset.2020.4084

### www.ijraset.com

Call: 🕥 08813907089 🔰 E-mail ID: ijraset@gmail.com



International Journal for Research in Applied Science & Engineering Technology (IJRASET)

ISSN: 2321-9653; IC Value: 45.98; SJ Impact Factor: 7.429 Volume 8 Issue IV Apr 2020- Available at www.ijraset.com

## **Airborne Wind Energy System**

Shubham P. Bhalerao<sup>1</sup>, Rupesh chaudhari<sup>2</sup>, Shivaji Gawali<sup>3</sup>, Srinidhi Campil<sup>4</sup> <sup>1, 2, 3, 4</sup>Department Of Mechanical Engineering, PVGCOET Pune, Pune-411009

Abstract: In last few years, new alternative energy system for power generation appeared which overcomes the drawback of traditional system. To satisfy the large population human needs, there is continues advancement in technology which leads to devolve the Airborne Wind Energy System. Wind is most economical type of renewable energy which largely contributes in energy requirement. The Airborne Wind Energy System (AWES) has conceptually developed to challenge the both technical and non-technical limitation of traditional windmill. The AWES is build on principal i.e. wind speed increases with height with using aircraft or airfoils for generation of energy.

Keywords: Renewable Energy, Windmill, Airfoils, FG-AWES, GG-AWES

#### I. INTRODUCTION

The paper published "Self-erecting windmill" by MR. Payne and MR. Cutchen in 1975 nearly contained all concepts of airborne wind energy system. Circulation of air in atmosphere is because of non-uniformity in heating of earth's surface. Average wind velocity is grater in hilly and costal area. For ex. nearly at 60 meter velocity is 30%-60% grater because of reduction of drag force. Wind at higher altitude is steadier because of velocity cube law.

Traditional windmill has some limitation such as:-

- 1) Limited height of turbine hub and length of blade
- 2) Noisy operation which indirectly contributes in noise pollution
- 3) Interference by nearby television
- 4) Wind is unpredictable at lower altitude
- 5) Impact on wildlife. (Collision of birds with blades). [6]

#### II. SYSTEMS OF AIRBORNE WIND ENERGY

The limitations of traditional windmill are overcome by using AWES. There are mainly 2 types of AWES based upon generation of energy

A. Ground Generation AWES (GG-AWES)

In GG-AWES electric energy is produce transmitted by aircraft to ground through ropes. There are mainly two types, fixed and moving ground stations. In this type energy conversion is achieved by2-phase cycle, where one is generation phase and other is recovery phase.

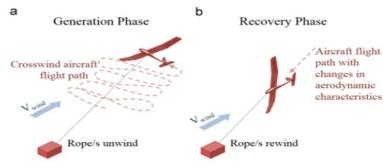


Fig.1 Two phase energy production for GG-AWES [1]

In this, ropes are subjected to traction force, are wounded on winch and connected to motor-generator axes. During generation phase, aircraft is driven to produce lift force and simultaneously traction force on ropes which rotes axes. In recovery phase, aircraft bring back to original position by rewinding ropes with motor consuming small energy. In order to have a positive balance, the net energy produced in the generation phase has to be larger than the energy spent in the recovery phase. [1]



#### International Journal for Research in Applied Science & Engineering Technology (IJRASET)

ISSN: 2321-9653; IC Value: 45.98; SJ Impact Factor: 7.429 Volume 8 Issue IV Apr 2020- Available at www.ijraset.com

#### B. Fly Generation AWES (FG-AWES)

In FG-AWES, the rotor & generator are floating in air. The generator will be enclosed in inflammable structure and held by tether. Helium is used to lift as it is light inert gas. It provides extra lift & keep unit in desired altitude even in very low velocity air.

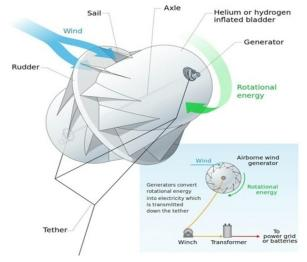


Fig 2 Fly generation air AWES [9]

As rotor of windmill rotate due to high velocity wind, it produces high torque. There is gearbox setup, which is use to increase speed of generator shaft. Electric energy produce is transfer down through tether. [6]

#### III. FACTORS EFFECTING UPON PERFORMANCE OF AWES

#### A. Effect of Flying Mass

As the mass of system increases, tension in cables decreases. As per that, in GG-AWES energy production deceases and in FG-AWES there is no effect on energy production [3]

#### B. Optimal Altitude

Another important aspect is how much is the optimum altitude. As the altitude decide the cable length and elevation angle, it should be sufficient to give the maximum power output.[3]

#### C. Cable

Cables used for AWES are made of Ultra-High-Molecular Weight Polyethylene (UHMWPE) which is a low cost material with excellent mechanical properties. [3]

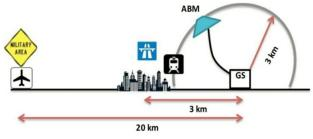


Fig.3 Restrictions on cable length.[2]

- D. Elevation angle
- E. Aerodynamic drag
- F. Cable drag

International Journal for Research in Applied Science & Engineering Technology (IJRASET)



ISSN: 2321-9653; IC Value: 45.98; SJ Impact Factor: 7.429 Volume 8 Issue IV Apr 2020- Available at www.ijraset.com

#### **IV. CONCLUSION**

AWES are most promising and renewable source for producing energy. The FG-AWES is better to use than GG-AWES. Nearly, 45%-55% of energy production is increase by using AWES at 3000 to 10000 meter from ground surface rather than using traditional windmill. AWES is cost effective, eco-friendly, less noisy way for electric generation. This system opens the new area for research and within few years, a rapid acceleration will be there.

#### REFERENCE

- [1] Cherubini, 'Airborne Wind Energy System: A review of the technologies', 'Renewable and Sustainable Energy Reviews 51', Italy, 2015, (1461-1476).
- [2] E. Lunney, 'A state-of -the-art review and feasibility analysis of high altitude wind power in Northern Ireland', 'Renewable and Sustainable Energy Reviews', United Kingdom, 2016, (1-13)
- [3] M.M. Aman, 'Investigating possible wind energy potential to meet power shortage in Karachi', University of Malaya, Malaysia, 2012, (528-542).
- [4] M. Polzin, 'State Estimation for Kite Power Systems with Delayed Sensor Measurments', 'IFAC Papers OnLine 50-1', Switzerland, 2017, (11959-11964).
- [5] R. Lozano Jr, 'Control of a wind power system based on a tethered wing', Gipsa Lab/CNRS, University of Grenoble, France, 2012.
- [6] CH. Uday Kiran Reddy, 'Flying Wind Mill', EEE department of organization, LBRCE.
- [7] .Levitan, "High Altitude Wind Energy: Huge Potential And Hurdles", 2012.
- [8] "Airborne Wind Energy Generation Systems", www.energykitessystem.net
- [9] .R. Chaudhari, 'Electrical Energy Generation by MARS', Vol no 4,2015.











45.98



IMPACT FACTOR: 7.129







# INTERNATIONAL JOURNAL FOR RESEARCH

IN APPLIED SCIENCE & ENGINEERING TECHNOLOGY

Call : 08813907089 🕓 (24\*7 Support on Whatsapp)