



IJRASET

International Journal For Research in
Applied Science and Engineering Technology



INTERNATIONAL JOURNAL FOR RESEARCH

IN APPLIED SCIENCE & ENGINEERING TECHNOLOGY

Volume: 12 **Issue:** IV **Month of publication:** April 2024

DOI: <https://doi.org/10.22214/ijraset.2024.60924>

www.ijraset.com

Call:  08813907089

E-mail ID: ijraset@gmail.com

A Machine Learning Approach for Early-Stage Autism Spectrum Disorders Detection

Farooq Sunar Mahammad¹, Sairanga P², Madhu Kumar D³, Arun Ajay Deekshith S⁴, Farooq Mahammad S⁵, Lokeswar Reddy Y⁶

¹Professor & Head of the Department, ^{2,3,4,5,6}Student, Department of Computer Science & Engineering, Santhiram Engineering College, Andhra Pradesh, India

Abstract: *The undertaking proposes a Machine Learning (ML) system for early ID of Autism Spectrum illness (ASD), recognizing the hardships of taking out the sickness yet endeavoring to diminish its seriousness through early therapies. The proposed system tests four Feature Scaling (FS) methods (Quantile Transformer, Power Transformer, Normalizer, Max Abs Scaler) on four normal ASD datasets from babies to grown-ups. ML calculations (e.g., Ada Boost, Random Forest, Decision Tree, K-Nearest Neighbors, Gaussian Naïve Bayes, Logistic Regression, SVM, LDA) are utilized on included scaled datasets. The best classifiers and FS strategies for each age bunch are recognized utilizing factual estimations. The voting classifier predicts ASD with the greatest accuracy for Babies, Kids, Young people, and Grown-ups. The task incorporates a definite element significance examination utilizing four Component Determination Strategies to underline the significance of calibrating ML techniques in foreseeing ASD across age gatherings and to assist medical services specialists with pursuing ASD screening choices. In contrast with current early ASD discovery strategies, the proposed structure performs well. To further develop ASD identification strength and precision, a group procedure using a Voting Classifier with Random Forest (RF) and AdaBoost achieved 100% accuracy.*

Keywords: *Autism spectrum Disorder, Machine Learning, Classification, Feature Scaling, Feature Selection Technique.*

I. INTRODUCTION

Autism Spectrum Disorder (ASD) is a neurodevelopmental problem that influences an individual's social collaboration and mental health. It appears in youth. [1], [2]. The expression "species" alludes to an expansive assortment of side effects and powers, while ASD is portrayed by restricted and dull standards of conduct [3, 4, 5]. Regardless of whether there is not a drawn-out remedy for ASD, a youngster's advancement might be enormously supported by early mediation and admittance to quality clinical consideration, which can assist with further developing correspondence and conduct in the kid [6, 7, 8]. Indeed, even when, utilizing ordinary social exploration, the determination and distinguishing proof of ASD is extremely mind-boggling and testing. Chemical imbalance is many times analyzed around the age of two, but it might some of the time be analyzed later depending on how extreme it is [9], [10], and [11]. There are a few treatment approaches accessible to recognize ASD when practical. These symptomatic methods aren't generally utilized in that frame of mind until there is a critical gamble of ASD improvement.

The creators of [12] offered a brief and noticeable agenda that is material to people in all periods of life, including earliest stages, youth, pre-adulthood, and adulthood. The creators in [13] then constructed the ASD Tests portable applications framework, utilizing an assortment of poll overviews, Q-Visit, and AQ-10 methods, to recognize ASD as fast as doable. Accordingly, to additional development in this field of exploration, they likewise created an open-source dataset utilizing information from cell phone applications and transferred it to Kaggle and the University of California, Irvine (UCI) AI vault. With an end goal to quickly survey and analyze ASD as well as different diseases including diabetes, stroke, and cardiovascular breakdown, a few examination utilizing different Machine Learning (ML) methods have been done lately [14], [15], [16].

Using Rule-based ML (RML) approaches, the creators in [17] analyzed the ASD qualities and confirmed that RML further develops arrangement exactness in models of order. The Random Forest (RF) and Iterative Dichotomiser 3 (ID3) algorithms were coupled by the creators in [18] to make expectation models for youngsters, adolescents, and grown-ups. To address the challenges of non-linearity, irregularity, and deficient information, the creators in [19] conceived a few trait encoding strategies and introduced an original evaluation device that coordinated ADI-R and ADOS ML techniques. A second examination by similar creators [13] shows a connection esteem among highlights and classes as well as between endlessly includes themselves utilizing mental registering. Support vector machines (SVM), decision trees (DT), and logistic regression (LR) are used as ASD diagnostic and prognostic classifiers [17].

Moreover, in [20], the creators analyzed instances of generally evolved (TD) ($N = 19$) and ASD ($N = 11$), where the meaning of the qualities was learned by the utilization of relationship based property choice. In the wake of taking a gander at ASD and TD young people in 2015, the creators in [21] recognized 15 preschool ASDs with just seven qualities. Likewise, they made sense of how bunch examination might be utilized to proficiently look at many-sided designs to conjecture the phenotypic and assortment of ASD. In [22], the creators analyzed the precision of the classifiers for grown-up ASD prediction using K-Nearest Neighbors (KNN), LR, Linear Discrimination Analysis (LDA), Classification and Regression Trees (CART), Naive Bayes (NB), and SVM.

II. LITERATURE SURVEY

We gathered ASD datasets from little children, children, youngsters, and grown-ups for this study [1] and utilized various component choice techniques. Following the use of a few classifiers to these datasets, we assessed the outcomes utilizing various measures, including as AUROC, kappa insights, forecast precision, and the f1-measure. Furthermore, we utilized a non-parametric factual importance test to look at every classifier's exhibition. We found that Support Vector Machine (SVM) outflanked different classifiers for the baby, kid, juvenile, and grown-up datasets. We accomplished 97.82% exactness for the baby subset in view of RIPPER; 99.61% precision for the kid subset in light of Correlation-based feature selection (CFS) and Boruta CFS cross (BIC) technique; 95.87% precision for the juvenile subset in view of Boruta; and 96.82% exactness for the CFS-based grown-up subset. From that point onward, we evaluated the elements of many component subsets utilizing the Shapley Additive Explanations (SHAP) approach, which delivered the best exactness [1].

Ongoing years have seen the sequencing of the 16S quality from waste examples to look at the job of the stomach microbiota in wellbeing and disease. Mental imbalance Range sickness (ASD) is a neurodevelopmental disease set apart by gastrointestinal side effects. Dysbiotic stomach vegetation has additionally been connected to ASD [2]. It is as yet testing to pinpoint a run of the mill dysbiotic profile in ASD patients, in spite of the significant number of exploration [3], [4], and [5]. There are contrasts between these exploration due to both outside components (like food propensities) and specialized perspectives (like exploratory techniques). To limit the noticed inclination among studies, we assembled 959 examples from eight ventures that were accessible (fourteen ASD and 49 Sound Controls, HC). Then, we utilized an AI (ML) method to foster an indicator that could recognize HC and ASD. Three calculations — Irregular Woodland, Backing Vector Machine, and Slope Helping Machine — were assessed and moved along. The meaning of five unmistakable genera — including *Parasutterella* and *Alloprevotella* — was approved by every one of the three strategies. Also, our discoveries exhibit that by contrasting datasets got from countries and secret jumbling qualities, AI frameworks could identify shared ordered characteristics.

Mental imbalance is in many cases described by a decrease in interactive abilities, correspondence capacities, and social irregularities [4]. By grasping how they decipher visual data, the reasons for these might be explored. The exploration work depicted here investigations youngsters' conduct by seeing where and when they look at picture boosts. [3,4,5,9] A fluffy based eye stare point assessment strategy (FEGP) has been introduced to assess how a medically introverted youngster's visual discernment contrasts from that of an ordinary kid by following the kid's look organizes and dissecting eye stare boundaries. Using an exhibition level marker, perception, and deductions, the strategy helps with recognizing the visual conduct contrasts in mentally unbalanced youngsters. These discoveries may then be utilized to change learning programs with the goal that the kids attempt to meet their companions.

Beforehand, various endeavors have been embraced to recognize and quantify neurological circumstances that display clear side effects like hand quake. One such sickness that might be to some extent estimated by hand quake power is various sclerosis. [5] For this goal, a technique for catching and dissecting the computerized sign of the ordinary Spirography test is contrived in this work. A contraction whose capabilities incorporate playing out a standard Spirography test, recording the sign, moving it to a PC running related programming, and breaking down it utilizing highlight extraction and grouping calculations is the subject of equipment and programming improvement. Power Range Investigation is recommended as one of the product's fundamental elements as it shows what every recurrence part means for the hand's general development. Complex boundaries, for example, the biggest Lyapunov type and the mean worth of the signs' Lyapunov range, which are chosen as marks of the chaoticity level of the signs, are additionally remembered for Power Range Investigation. The delay and inserting size of a sign are utilized to demonstrate its intricacy; these two variables cooperate to give an inexact list window during occasional sign remaking. The sign shape and testing rate are corresponded with delay. A prepared feed forward brain network orders signals, which are viewed as examples in highlights space. [16,20] The characterization work fills in as a dynamic method by which the physicist orchestrates the proper treatments in light of the computation of each subject's participation sign to the laid out classes of sound and sick gathering. Chemical imbalance range jumble (ASD) is a perplexing and degenerative neuro-formative confusion [6].

It is shown in this paper that the complicated elements as turbulent highlights can representatively display the signs dynamical way of behaving and they can be utilized for signal segregation of subjects with and without hand quake. Utilitarian attractive reverberation imaging (fMRI) is utilized by most of current ways to deal with recognize ASD utilizing a generally little dataset. This approach offers great precision yet has low speculation [3], [4], and [5]. In this examination, we present an ASD recognition model utilizing useful availability parts of resting-state fMRI information, which tends to this imperative and works on the adequacy of the computerized mental imbalance symptomatic model. Two broadly utilized cerebrum map books — Craddock 200 (CC200) and Robotized Physical Marking (AAL) — as well as two only occasionally utilized chart books — Bootstrap Examination of Stable Bunches (BASC) and Power — are completely remembered for our recommended model. To finish the characterization work, a profound brain organization (DNN) classifier is utilized. As per reenactment information, the recommended model performs more precisely than state of the art methods. While the best in class approaches' mean precision shifted from 67% to 85%, the proposed model's mean exactness was 88%. The recommended model's responsiveness, F1-score, and region under the collector working trademark bend (AUC) score were, in a specific order, 90%, 87%, and 96%. The benefit of the BASC chart book over the other previously mentioned chart books in distinguishing ASD and control is shown by relative examination on an assortment of scoring frameworks.

III. METHODOLOGY

A. Proposed Work

The proposed ML engineering utilizes Quantile Transformer, Power Transformer, MaxAbsScaler, and Normalizer to upgrade information and further develop precision for beginning phase Autism Spectrum Disorder (ASD) distinguishing proof. The methodology focuses on significant gamble factors by dissecting numerous ASD datasets across age gatherings, highlight determination, and improvement, making a more exact finding model. Robotization and refined preprocessing strategies increment ASD distinguishing proof and cultivate early mediation for better outcomes[3], [4], [5]. An troupe strategy using a Voting Classifier with Random Forest (RF) and AdaBoost achieved 100% accuracy to further develop ASD recognition strength and precision. This troupe methodology utilizes RF and Adaboost's different abilities to give more exact expectations. Carafe can give a smooth, intuitive front end for client testing.

B. System Architecture

This study utilizes ML ways to deal with foster an expectation model to analyze chemical imbalance at different ages. Following dataset assortment, missing qualities attribution, include encoding, and oversampling are utilized for preprocessing. Mean Value Imputation (MVI) credits missing dataset values. One Hot Encoding (OHE) changes clear cut include values over completely to mathematical qualities. The component scaled datasets are arranged utilizing eight ML strategies: Stomach muscle, RF, DT, KNN, GNB, LR, SVM, and LDA. The ideal characterization techniques and FS approaches for each element scaled ASD dataset are found by looking at classifier grouping results. After those reviews, the ASD risk still up in the air and the most pertinent characteristics are focused on by importance utilizing four FSTs: IGAE, GRAE, RFAE, and CAE. The proposed research pathway to assess ASD datasets and decide the main gamble factors for ASD distinguishing proof.

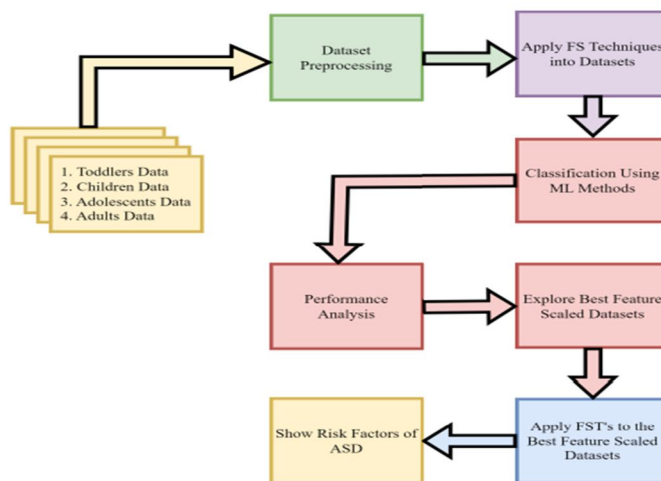


Fig. 1 Proposed Architecture

C. Dataset Collection

In this illustration, numerous datasets relating to ASD evaluating for various age bunches are stacked and investigated. It will presumably incorporate things like appreciating factors, checking the information design, and looking further into the dataset.

- 1) *Adult Screening Data:* Data on grown-ups is remembered for the Grown-up Screening dataset, which is likely planned for use in diagnosing Autism Spectrum Disorder (ASD) in individuals more established than adolescents [3], [4], [5]. For a careful ASD screening, it could incorporate characteristics including correspondence capacities, personal conduct standards, and other relevant grown-up unambiguous qualities.
- 2) *Toddler Data:* The Toddler dataset is principally worried about social occasion and analyzing information from small kids, typically those under three years of age. With an emphasis on formative achievements, social cooperations, and relational abilities novel to this age bunch, this dataset expects to catch early indications of ASD.
- 3) *Adolescent Data:* The teenage dataset is presumably chosen fully intent on concentrating on ASD in individuals who are in their teen years, which are ordinarily between the ages of 12 and 18. It could have characteristics that address the specific hardships and qualities associated with ASD all through immaturity, such changes in friendly way of behaving, correspondence capacities, and other appropriate viewpoints.
- 4) *Child Data:* The Child dataset remembers individuals for early earliest stages through pre-puberty, addressing a wide assortment of young life ages. It is presumably intended to analyze youngster explicit ASD attributes, considering things like formative achievements, social collaborations, and age-suitable correspondence skills[3], [4], and [5].

D. Data Processing

Data processing is the most common way of transforming natural information into data that is valuable to associations. Handled information is regularly gathered, organized, cleaned, checked, investigated, and put into justifiable structures like papers or charts by information researchers.

There are three methods for handling information: precisely, electronically, and physically. Upgrading the worth of data and settling on choice making simpler are the objectives. Accordingly, organizations can improve their tasks and settle on basic decisions on time. This is for the most part because of mechanized information handling advancements, such PC programming improvement. It might help with changing tremendous volumes of information, particularly large information, into clever understandings for independent direction and quality control.

E. Feature Selection

The most common way of distinguishing the most solid, relevant, and non-excess qualities to use in the making of a model is known as element determination. As the amount and variety of datasets increment, it is significant to lessen their size bit by bit. Lessening displaying's computational expense and improving prescient model execution are the essential goals of element choice.

The demonstration of picking the most pivotal highlights to remember for AI calculations is known as component determination, and it is one of the vital components of element designing. By eliminating repetitive or pointless elements and consolidating the assortment of highlights to those that are generally applicable to the AI model, include choice methodologies are utilized to diminish the quantity of info factors. The essential benefits of choosing highlights proactively rather than depending on the AI model to decide their relative significance.

F. Algorithms

- 1) *Adaptive Boosting:* AdaBoost, is a machine learning method that joins a few fundamental models to further develop characterization accuracy. It starts with a basic model, for example, a one-level decision tree, then prepares new models over and over, doling out more weight to the information focuses that the prior models mistakenly recognized. Through the blend of numerous models, AdaBoost fabricates major areas of strength for an equipped for exact expectation making, which makes it valuable in your venture to improve credit card fraud detection by acquiring understanding from past model mistakes and enhancing in general execution.
- 2) *Random Forest:* It is an outfit learning strategy that makes expectations by consolidating numerous decision trees. An assortment of decision trees is prepared on erratic subsets of the information, and the expectations are then found the middle value of. This is the way it works. For both relapse and arrangement issues, this group technique offers dependable execution, lower overfitting, and expanded accuracy [25].

- 3) *Decision Tree*: It is a tree-like model in which a test on a quality is addressed by an inside hub, the test's outcome by a branch, and the class mark by a leaf hub. A striking visual portrayal of dynamic methods is presented by decision trees. They might assist with distinguishing significant characteristics and are interpretable, uncovering significant perspectives that add to the forecast of ASD.
- 4) *K-Nearest Neighbors*: It is a non-parametric methodology that utilizes the larger part class of an information point's k-nearest neighbor's in the component space to group it. KNN is helpful for tracking down designs in information without requiring a specific practical structure to be expected. Inside ASD datasets, it might catch nearby relationships that probably won't be seen universally [12,13].
- 5) *Naive Bayes*: It is a probabilistic classifier that depends on the freedom of highlights and depends on the Bayes theorem. Naive Bayes has great execution on high layered datasets and is computationally productive. On account of its speed and convenience, it very well might be utilized for the starter investigation of ASD information.
- 6) *Logistic Regression*: It is a straight model for twofold characterization that utilizes the calculated capability to gauge the probability that a case will have a place with a specific class. Interpretable, logistic relapse reveals insight into the relationship among qualities and the opportunity of autism spectrum disorder. For undertakings including binary classification, it goes about as a standard model.
- 7) *Support Vector Machine*: It is a supervised learning strategy that scans a high-layered space for the ideal hyperplane to separate classes. SVM handles muddled choice limits well. In ASD datasets, it might catch nonlinear associations, which could increment classification accuracy [12,13].
- 8) *Linear Discriminate Analysis*: It is an order and dimensionality decrease methodology that decides direct component mixes that really partition classes. [23, 24] LDA is useful in underlining recognizing attributes and bringing down dimensionality. It might assist with recognizing significant components in the ID of ASD and further develop interpretability.
- 9) *A Voting Classifier*: During the time spent preparing various free classifiers and joining their expectations to get a last forecast, consolidating is a sort of gathering learning. We have chosen Random Forest and AdaBoost as the basic classifiers for this undertaking.

IV. EXPERIMENTAL RESULTS

A. Precision

Precision estimates the extent of precisely distinguished cases or tests among those arranged as sure. Subsequently, the accuracy might be determined utilizing the accompanying formula:

$$Precision = \frac{True\ Positive}{True\ Positive + False\ Positive} \tag{1}$$

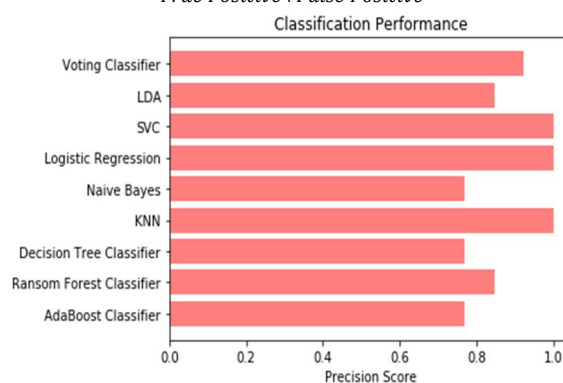


Fig. 2 Precision Comparison Graph

B. Recall

Recall is a machine learning measurement that surveys a model's capacity to perceive all occasions of a given class. It is the proportion of appropriately anticipated positive perceptions to add up to genuine up-sides, which gives data on a model's culmination in gathering instances of a specific class.

$$Recall = \frac{True\ Positive}{True\ Positive + False\ Negative} \tag{2}$$

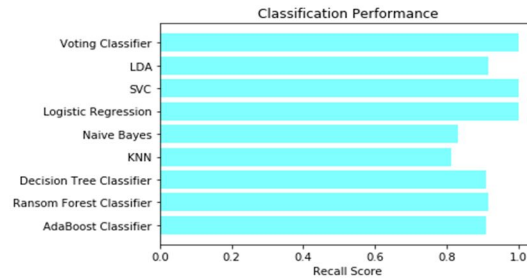


Fig. 3 Recall Comparison Graph

C. Accuracy

A test's not set in stone by how well it can recognize patient and sound examples. We ought to register the level of genuine positive and genuine negative in each broke down example to survey the precision of a test. This might be communicated numerically as follows:

$$Accuracy = \frac{True\ Positive + True\ Negative}{True\ Positive + False\ Positive + True\ Negative + False\ Negative} \tag{3}$$

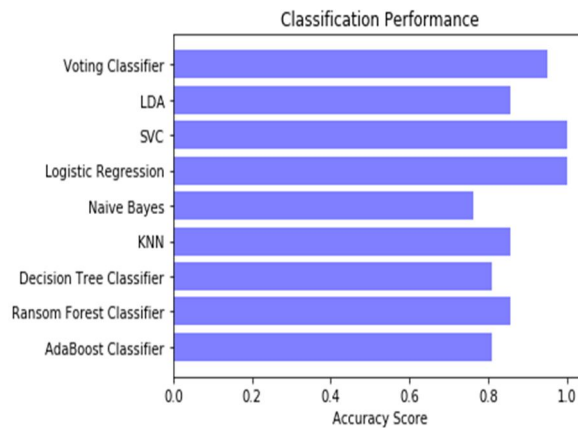


Fig. 4 Accuracy Graph

D. F1 Score

The F1 score is an machine learning evaluation measurement that decides a model's accuracy. It consolidates a model's accuracy and recall scores. The exactness measurement computes the times a model predicted accurately over the full dataset.

$$F1\ Score = 2 \times \frac{Recall \times Precision}{Recall + Precision} \times 100 \tag{4}$$

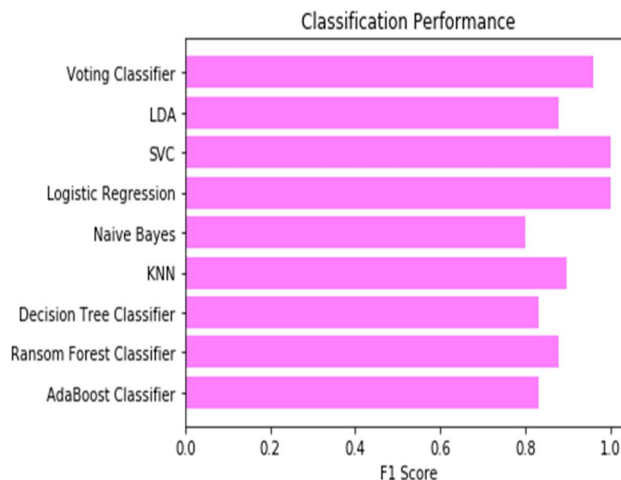


Fig. 5 F1 Score

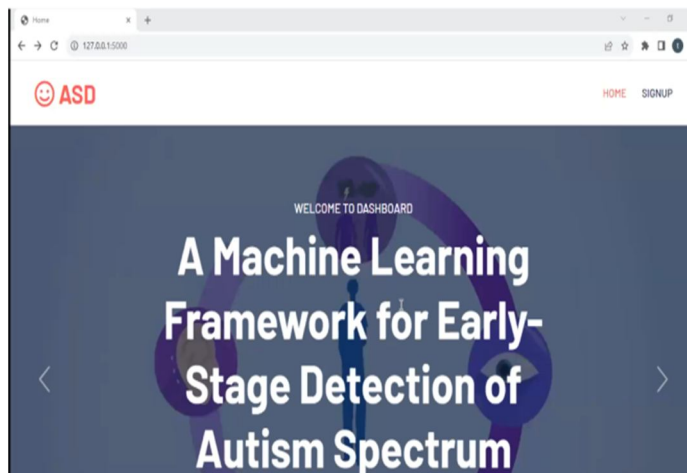


Fig. 6 Home Page

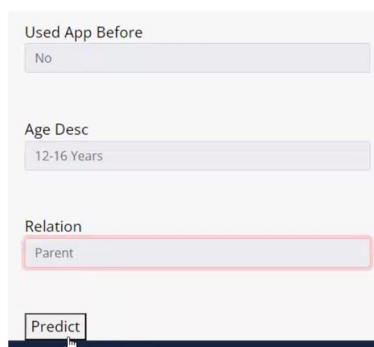


Fig. 7 User Input

Result: You have no ASD based on the input provide!

Fig. 8 Predict Result For Given Input

V. CONCLUSION

The project has successfully introduced an innovative machine learning framework for the early detection of Autism Spectrum Disorder (ASD), ID utilizing modern calculations and element scaling techniques was created. Utilizing normal ASD datasets for Toddlers, Adolescents, Children, and Adults, the system's strong presentation across age bunches shows its flexibility and remedial convenience [12,13]. The structure gives ideal grouping and element scaling calculations for early ASD distinguishing proof, which might prompt convenient medicines. ASD identification precision has further developed utilizing the group approach, which utilizes Arbitrary Random Forest and AdaBoost. Its consistent coordination into an easy to understand front end, where element values can be submitted and assessed, shows its common sense and handiness in genuine applications. The examination utilizes include determination to focus on significant gamble factors and persuasive characteristics to assist with diagnosing ASD precisely.

VI. FUTURE SCOPE

The undertaking expects to assemble extra Autism Spectrum Disorder (ASD) information and make a more extensive expectation model for all ages to upgrade ASD recognizable proof and other neuro-formative illnesses [18]. The exploration may be extended to cover a greater and more fluctuated test of ASD patients. The venture likewise exhorts making a more conventional expectation model by calculator learning techniques or redesigning the system to build ASD recognition precision and dependability. The drive may possibly inspect extra neuro-formative issues and how the proposed structure might recognize and anticipate them. The drive will assemble more information, upgrade the model, and perhaps grow to extra neuro-formative issues.

REFERENCES

- [1] M. Bala, M. H. Ali, M. S. Satu, K. F. Hasan, and M. A. Moni, "Efficient machine learning models for early stage detection of autism spectrum disorder," *Algorithms*, vol. 15, no. 5, p. 166, May 2022.
- [2] D. Pietrucci, A. Teofani, M. Milanesi, B. Fosso, L. Putignani, F. Messina, G. Pesole, A. Desideri, and G. Chillemi, "Machine learning data analysis highlights the role of parasutterella and alloprevotella in autism spectrum disorders," *Biomedicine*, vol. 10, no. 8, p. 2028, Aug. 2022.
- [3] F. Z. Subah, K. Deb, P. K. Dhar, and T. Koshiba, "A deep learning approach to predict autism spectrum disorder using multisite resting-state fMRI," *Appl. Sci.*, vol. 11, no. 8, p. 3636, Apr. 2021.
- [4] K.-F. Kollias, C. K. Syriopoulou-Delli, P. Sarigiannidis, and G. F. Fragulis, "The contribution of machine learning and eye-tracking technology in autism spectrum disorder research: A systematic review," *Electronics*, vol. 10, no. 23, p. 2982, Nov. 2021.
- [5] Mahammad, F. S., & Viswanatham, V. M. (2020). Performance analysis of data compression algorithms for heterogeneous architecture through parallel approach. *The Journal of Supercomputing*, 76(4), 2275-2288.
- [6] Karukula, N. R., & Farooq, S. M. (2013). A route map for detecting Sybil attacks in urban vehicular networks. *Journal of Information, Knowledge, and Research in Computer Engineering*, 2(2), 540-544.
- [7] Farook, S. M., & NageswaraReddy, K. (2015). Implementation of Intrusion Detection Systems for High Performance Computing Environment Applications. *International Journal of Scientific Engineering and Technology Research*, 4(0), 41.
- [8] Sunar, M. F., & Viswanatham, V. M. (2018). A fast approach to encrypt and decrypt of video streams for secure channel transmission. *World Review of Science, Technology and Sustainable Development*, 14(1), 11-28.
- [9] Mahammad, F. S., & Viswanatham, V. M. (2017). A study on h. 26x family of video streaming compression techniques. *International Journal of Pure and Applied Mathematics*, 117(10), 63-66.
- [10] Devi, S. M. S., Mahammad, F. S., Bhavana, D., Sukanya, D., Thanusha, T. S., Chandrakala, M., & Swathi, P. V. (2022). "Machine Learning Based Classification and Clustering Analysis of Efficiency of Exercise Against Covid-19 Infection." *Journal of Algebraic Statistics*, 13(3), 112-117.
- [11] Devi, M. M. S., & Gangadhar, M. Y. (2012). "A comparative Study of Classification Algorithm for Printed Telugu Character Recognition." *International Journal of Electronics Communication and Computer Engineering*, 3(3), 633-641.
- [12] Devi, M. S., Meghana, A. I., Susmitha, M., Mounika, G., Vineela, G., & Padmavathi, M. [MISSING CHILD IDENTIFICATION SYSTEM USING DEEP LEARNING.](#)
- [13] V. Lakshmi chaitanya. "Machine Learning Based Predictive Model for Data Fusion Based Intruder Alert System." *Journal of algebraic statistics* 13, no. 2 (2022): 2477-2483.
- [14] Chaitanya, V. L., & Bhaskar, G. V. (2014). Apriori vs Genetic algorithms for Identifying Frequent Item Sets. *International Journal of Innovative Research & Development*, 3(6), 249-254.
- [15] Chaitanya, V. L., Sutraye, N., Praveena, A. S., Niharika, U. N., Ulfath, P., & Rani, D. P. (2023). Experimental Investigation of Machine Learning Techniques for Predicting Software Quality.
- [16] Lakshmi, B. S., Pranavi, S., Jayalakshmi, C., Gayatri, K., Siresha, M., & Akhila, A. Detecting Android Malware with an Enhanced Genetic Algorithm for Feature Selection and Machine Learning.
- [17] Lakshmi, B. S., & Kumar, A. S. (2018). Identity-Based Proxy-Oriented Data Uploading and Remote Data Integrity checking in Public Cloud. *International Journal of Research*, 5(22), 744-757.
- [18] Lakshmi, B. S. (2021). Fire detection using Image processing. *Asian Journal of Computer Science and Technology*, 10(2), 14-19.
- [19] Devi, M. S., Poojitha, M., Sucharitha, R., Keerthi, K., Manideepika, P., & Vasudha, C. [Extracting and Analyzing Features in Natural Language Processing for Deep Learning with English Language.](#)
- [20] Kumar JDS, Subramanyam MV, Kumar APS. Hybrid Chameleon Search and Remora Optimization Algorithm-based Dynamic Heterogeneous load balancing clustering protocol for extending the lifetime of wireless sensor networks. *Int J Commun Syst.* 2023; 36(17):e5609. doi:[10.1002/dac.5609](https://doi.org/10.1002/dac.5609)
- [21] David Sukeerthi Kumar, J., Subramanyam, M.V., Siva Kumar, A.P. (2023). A Hybrid Spotted Hyena and Whale Optimization Algorithm-Based Load-Balanced Clustering Technique in WSNs. In: Mahapatra, R.P., Peddoju, S.K., Roy, S., Parwekar, P. (eds) *Proceedings of International Conference on Recent Trends in Computing. Lecture Notes in Networks and Systems*, vol 600. Springer, Singapore. https://doi.org/10.1007/978-981-19-8825-7_68
- [22] Murali Kanthi, J. David Sukeerthi Kumar, K. Venkateshwara Rao, Mohamad Ahmed Ali, Sudha Pavani K, Nuthanakanti Bhaskar, T. Hitendra Sarma, "A FUSED 3D-2D CONVOLUTION NEURAL NETWORK FOR SPATIAL-SPECTRAL FEATURE LEARNING AND HYPERSPECTRAL IMAGE CLASSIFICATION," *J Theor Appl Inf Technol*, vol. 15, no. 5, 2024, Accessed: Apr. 03, 2024. [Online]. Available: www.jatit.org
- [23] Prediction Of Covid-19 Infection Based on Lifestyle Habits Employing Random Forest Algorithm FS Mahammad, P Bhaskar, A Prudvi, NY Reddy, PJ Reddy *Journal of algebraic statistics* 13 (3), 40-45
- [24] Machine Learning Based Predictive Model for Closed Loop Air Filtering System P Bhaskar, FS Mahammad, AH Kumar, DR Kumar, SMA Khadar, ...*Journal of Algebraic Statistics* 13 (3), 609-616
- [25] Kumar, M. A., Mahammad, F. S., Dhanush, M. N., Rahul, D. P., Sreedhara, K. L., Rabi, B. A., & Reddy, A. K. (2022). Traffic Length Data Based Signal Timing Calculation for Road Traffic Signals Employing Proportionality Machine Learning. *Journal of Algebraic Statistics*, 13(3), 25-32.
- [26] Kumar, M. A., Pullama, K. B., & Reddy, B. S. V. M. (2013). Energy Efficient Routing In Wireless Sensor Networks. *International Journal of Emerging Technology and Advanced Engineering*, 9(9), 172-176.
- [27] Kumar, M. M. A., Sivaraman, G., Charan Sai, P., Dinesh, T., Vivekananda, S. S., Rakesh, G., & Peer, S. D. BUILDING SEARCH ENGINE USING MACHINE LEARNING TECHNIQUES.
- [28] "Providing Security in IOT using Watermarking and Partial Encryption. ISSN No: 2250-1797 Issue 1, Volume 2 (December 2011)
- [29] The Dissemination Architecture of Streaming Media Information on Integrated CDN and P2P, ISSN 2249-6149 Issue 2, Vol.2 (March-2012)
- [30] Provably Secure and Blind sort of Biometric Authentication Protocol using Kerberos, ISSN: 2249-9954, Issue 2, Vol 2 (APRIL 2012)
- [31] D.Lakshmaiah, Dr.M.Subramanyam, Dr.K.Satya Prasad," Design Of Low Power 4- Bit Cmos Braun Multiplier Based On Threshold Voltage Techniques", *Global Journal Of Research In Engineering*, Vol.14(9),Pp.1125-1131,2014.



- [32] R Sumalatha, Dr.M.Subramanyam, "Image Denoising Using Spatial Adaptive Mask Filter", Ieee International Conference On Electrical, Electronics, Signals, Communication & Optimization (Eesco-2015), Organized Byvignans Institute Of Information Technology, Vishakapatnam, 24 Th To 26th January 2015. (Scopus Indexed)
- [33] P.Balamurali Krishna, Dr.M.V.Subramanyam, Dr.K.Satya Prasad, "Hybrid Genetic Optimization To Mitigate Starvation In Wireless Mesh Networks", Indian Journal Of Science And Technology, Vol.8, No.23, 2015. (Scopus Indexed)
- [34] Y.Murali Mohan Babu, Dr.M.V.Subramanyam, M.N. Giri Prasad, " Fusion And Texure Based Classification Of Indian Microwave Data – A Comparative Study", International Journal Of Applied Engineering Research, Vol.10 No.1, Pp. 1003-1009, 2015. (Scopus Indexed)



10.22214/IJRASET



45.98



IMPACT FACTOR:
7.129



IMPACT FACTOR:
7.429



INTERNATIONAL JOURNAL FOR RESEARCH

IN APPLIED SCIENCE & ENGINEERING TECHNOLOGY

Call : 08813907089  (24*7 Support on Whatsapp)